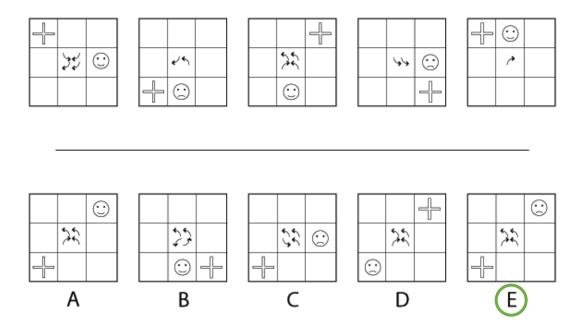
Q1 What comes next in the sequence? (Attempted: 2063 times - Correct: 40%)

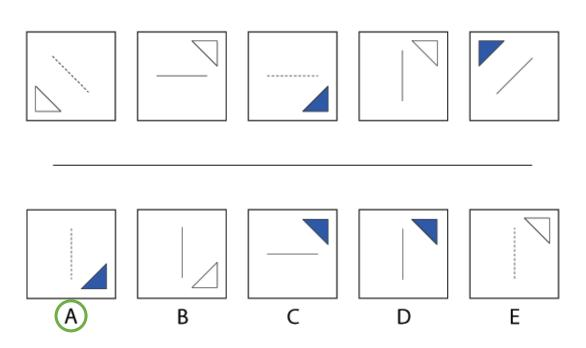


Rule 1: The Cross moves from top left, to bottom left, to top right, to bottom right, then begins again

Rule 2: The face alternates between happy and sad.

Rule 3: The arrows in the centre dictate the movement of the face in the next box (i.e. 3 places clockwise, 1 place counterclockwise and so on).

Q2 What comes next in the sequence? (Attempted: 1953 times - Correct: 38%)



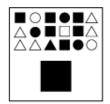
Rule 1: The middle line indicates where the next triangle will be; the triangle is mirrored in the axis of the line.

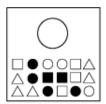
Rule 2: When the middle line is solid, the next triangle is shaded.

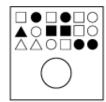
Rule 3: When the middle line is dotted, the next triangle is not shaded.


Q3 What comes next in the sequence?

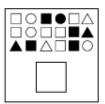


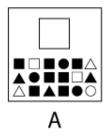





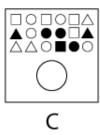


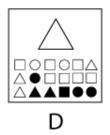










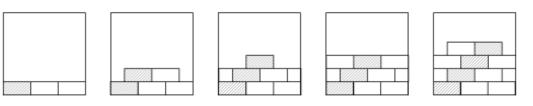


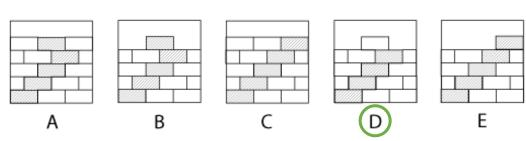
(Attempted: 1494 times - Correct: 36%)



- Rule 1: The large shape alternates between being at the top and the bottom of the box.
- Rule 2: The large shape is the same as which ever small shape is the most frequent.
- Rule 3: If more small shapes are shaded than unshaded, then the large shape is also shaded, and vice versa.

Q4 What comes next in the sequence?





Rule 1: Two bricks are added each time, starting from the centre and working outwards. Each row is completed before the next is started, and addition of two half bricks counts as adding one whole brick.

Rule 2: Bricks on the bottom left to top right diagonal have upward sloping cross-hatching.